
Indiana Christmas Mini

Falcon Pi Player

Drew Emsweller

June 3rd, 2023





About me

- Brownsburg, Indiana
- Wife Lacy, 3 children (Dane and Father Gary)
- IT sales
- Sequenced light show since 2013







HOME DOWNLOADS WIKI FORUM VIDEOS RESOURCES ISSUE TRACKING

Home




About XLights

xLights is a free and open source program that enables you to design, create and play amazing lighting displays through the use of DMX controllers, E1.31 Ethernet controllers and more.

Download Page

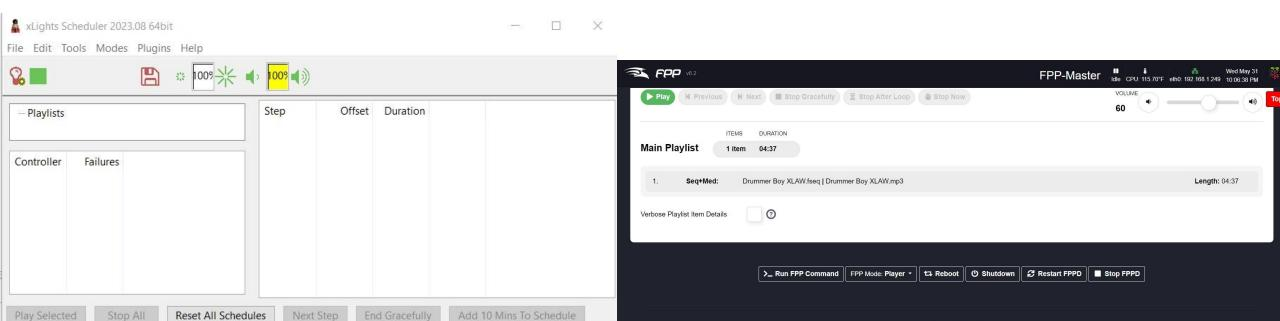
Q Zoom Meeting

xLights User Manual










C:\Users\Drew\Documents\Xlights : Missing xlights_networks.xml 192.168.1.84:80

www.falconchristmas.com

Raspberry Pi

Beaglebone





Stand alone Controllers

BBB Cape Controller























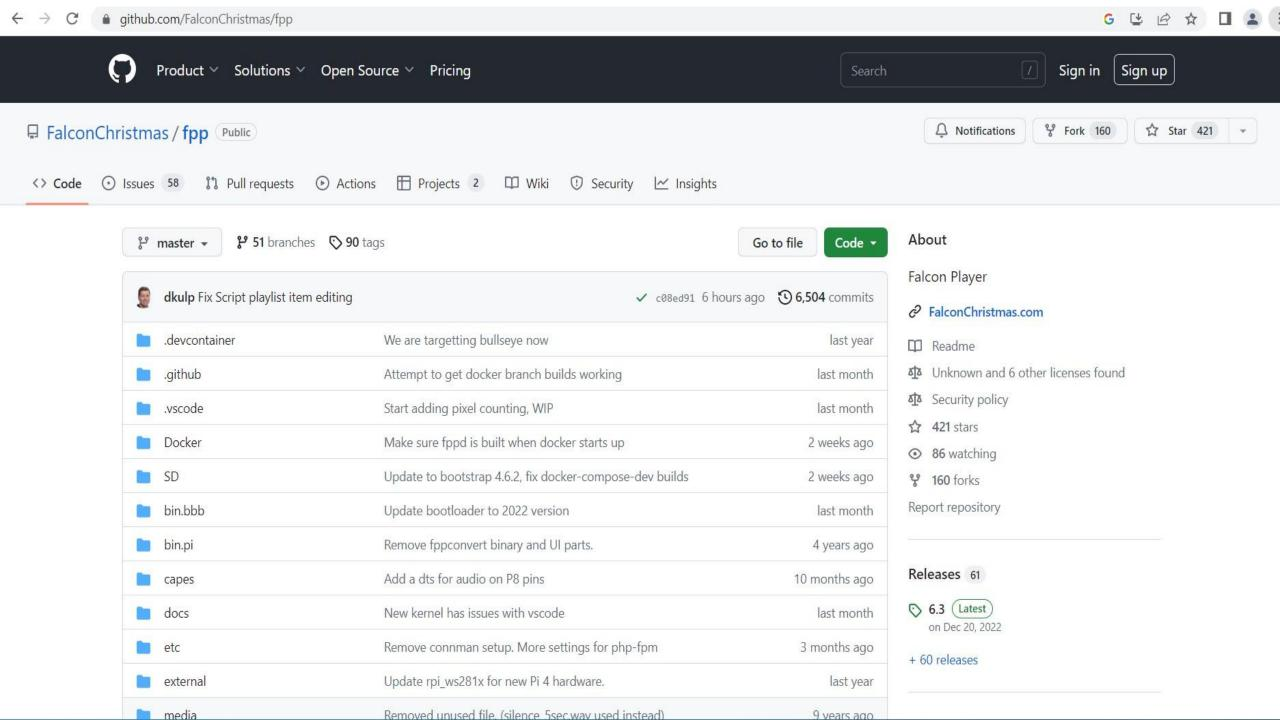


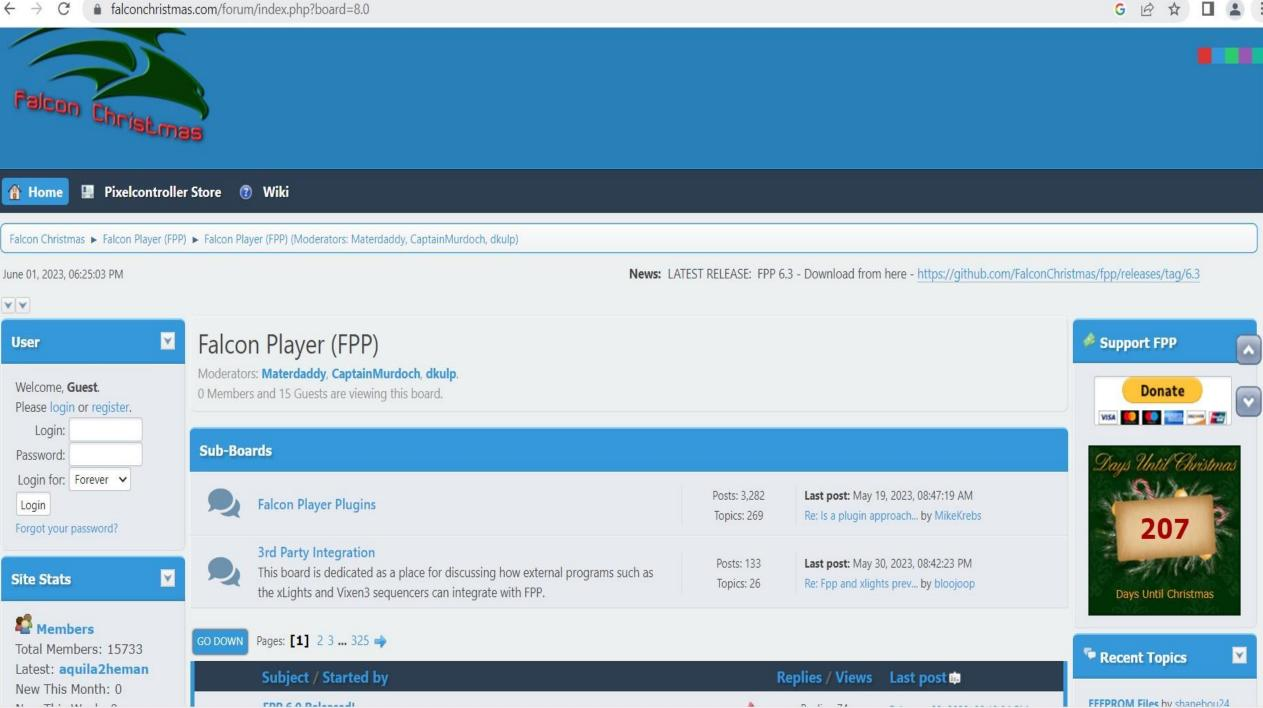
Raspberry Pi

Beaglebone









C		falconchristmas.com	/forum/index.ph	np?topic=15716.0
---	--	---------------------	-----------------	------------------

Members: 1

 $\leftarrow \rightarrow$

Guests: 104

Total: 105

bcstuff

- Fix nostapo contig on latest Arbian/opuntu
- · Fix crash with test mode if end channel is lower than start channel
- · Fix crash/hang/race condition in playlists with inserted playlists while status is being retrieved
- Fix crash in auto creation of overlay models if strings are missing or non-consecutive
- Default to sending mac address for DHCP client (requires OS update)

Installation Instructions

If you have a system running 6.x, you can go to the FPP about page (about.php) and click on the "Manual Update" button. At that point, a big green "Upgrade" bar should appear on the main status page. Click on that to start the update process. It may take a long time to upgrade. Likely 5-10 minutes. You will need to reboot after the upgrade is complete to finish the upgrade process.

NOTE: The exim/mail updates and DHCP client updates are an OS level update and will require using the "fppos" method to update to the 2022-11 OS level.

For users of FPP 5.x or older, it is strongly recommended to do a full "OS Level" upgrade or re-image instead of attempting to upgrade directly from any older FPP version. There are several new features that will not work if an OS level upgrade is not done. There are two ways to do so:

- Re-image you can backup your 5.x configuration, create a new image, and restore the configuration.
- In-place upgrade this requires you to have FPP 5.5 and all the updates for 5.5 already running on the device. Download the appropriate "fppos" file to your computer. Make sure the file extension is still fppos (some browsers will rename it). Upload it to the "File Manager" on the FPP instance. Then go to the about page. Under the normal "Manual Upgrade", a new Upgrade OS button should appear. Click it and wait a LONG time. When done, it should reboot into 6.2. At that point, go to the Uploads tab of the FPP File Manager and delete the fppos file. Note: In SOME cases, the reboot will fail due to library replacement. In that case, a power cycle may be required to get it back up and running.

Selecting an image

For Raspberry Pi series including Pi B, Pi B+, Pi 3, Pi 3+, Pi 4 and Pi Zero use this image

https://github.com/FalconChristmas/fpp/releases/download/6.2/FPP-v6.2-Pi.img.zip

For Beaglebone Black, Beaglebone Green, PocketBeagle, and Beaglebone Green Gateway use this image

https://github.com/FalconChristmas/fpp/releases/download/6.2/FPP-v6.2-BBB.img.zip

3 people like this.

Daniel Kulp - https://kulplights.com



🖻 🖈 🗖 😩 🗄

EEEPROM Files by shanebou24 May 30, 2023, 12:42:24 PM

hanson pi hat problems wih DPi pixels. by MikeKrebs May 29, 2023, 09:12:13 PM

Logic Shift a 12v Data Pin to Control 5v WS2812b with Optocoupler by brookedot May 29, 2023, 11:49:51 AM

Sound Reactive in Real Time by dkulp

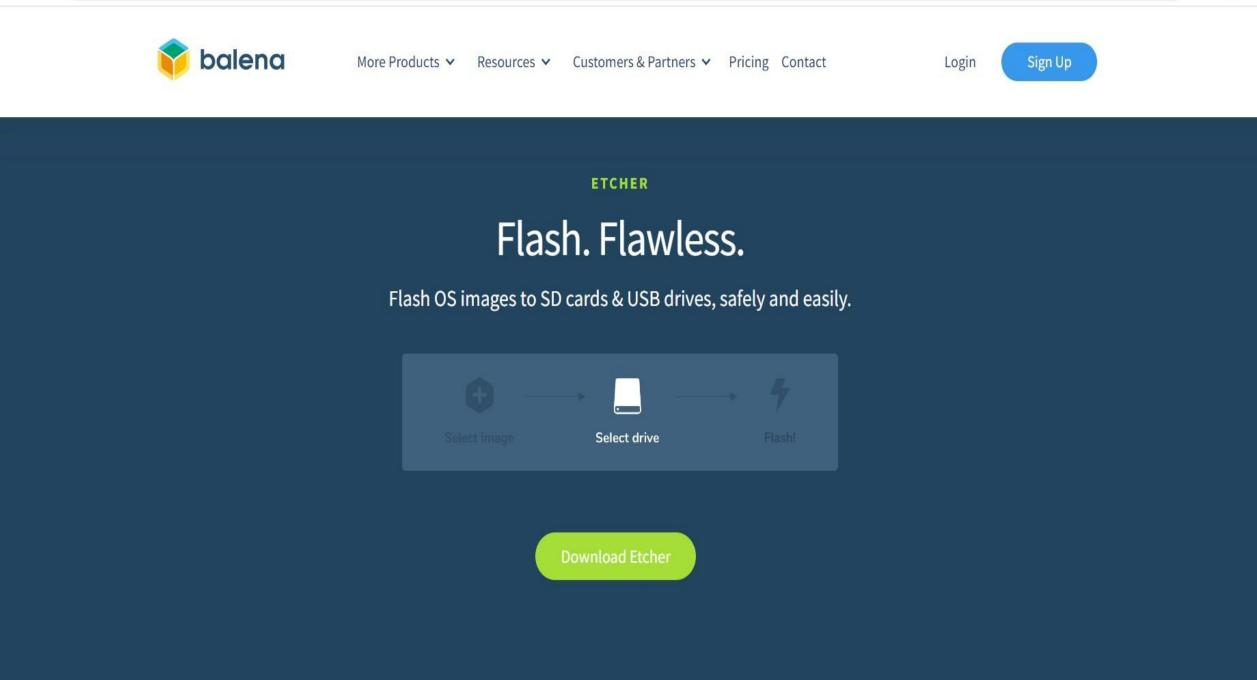
May 29, 2023, 10:34:07 AM

ng

colorlight 5a-75b not working with raspberry pi4B fpp by Kensington Graves May 29, 2023, 09:12:44 AM

Lack of communication from supplier by darylc May 26, 2023, 11:13:11 AM

DIY BBB CAPE by shanebou24 May 26, 2023, 08:56:42 AM



xScanner

🛔 xLights Scanner 2023.08 64bit		_	×
• 192.168.1.*	Private		
> 192.168.1.1	UniFi OS		
> 192.168.1.2	ā— 192.168.1.2		
> 192.168.1.3	Elevate Your Home		
> 192.168.1.4	Elevate Your Home		
192.168.1.5			
192.168.1.10			
192.168.1.14	Password Required X		
192.168.1.31	Password Required ×		
192.168.1.32	Password needed to connect to 192.168.1.243		
192.168.1.33			
192.168.1.35			
192.168.1.40	Save Password		
192.168.1.41			
> 192.168.1.42	OK Cancel		
192.168.1.44	h.		
> 192.168.1.51			
192.168.1.52			
192.168.1.55			
> 192.168.1.61	Wi-Fi Setup		
> 192.168.1.69			
192.168.1.75			
<			>

